

### **TABLE OF CONTENTS**

	AGRICULTURAL TRANSPORT EQUIPMENT	03
	TM2 Support Agricultural Load Our Accessory Range TM4 Support	03 03 03 03
	тин опрот	
A. S.	DISCOVER THE CR20	04 À 06
	Presentation of the CR20 bike Technical characteristics	05 06
	DISCOVER THE CR24	07 À 09
	Presentation of the CR24 bike Technical characteristics	08 09
S. S	DISCOVER THE CR26	10 À 12
	Presentation of the CR26 bike Technical characteristics	11 12
	DISCOVER OUR ACCESSORIES	13-15
	Lockable top case 17L	14
	Folding bucket holder	14
	Double saddlebag Single saddlebag	14 14
	Plastic basket	14
	Agricycles mirror	14
	Utility trailer	15
	Folding side rail trailer	15
	Box trailer Female quick-release	15 15
	Male quick-release	15
	Chain or combination lock	15

# AGRICULTURAL TRANSPORT EQUIPMENT



#### **OUR TM2 SUPPORT**

The TM2 equipment allows you to transport a two-wheeled auxiliary vehicle directly on your tractor. Attach it to the front or rear using the 3-point linkage, depending on your needs, regardless of the tractor model.





#### **AN AGRICULTURAL MASS?**

This equipment combines the TM2 supports with an agricultural counterweight offering loads of 500 kg, 750 kg, or 900 kg. Make your choice!



#### **OUR AGRICULTURAL ACCESSORIES**

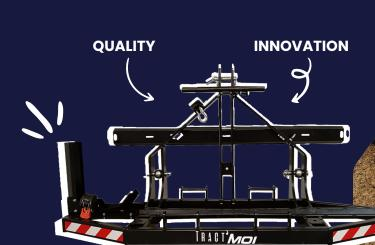
Tract'Moi offers a wide range of accessories compatible with the TM2, always with the goal of simplifying your work. Visit our website to discover the toolbox, storage box, jerrycan holder, and more ...



#### **OUR TM4 SUPPORT**

The TM4 is a specially designed piece of equipment made for transporting quads. It can be attached to the front or rear of the tractor using the 3-point linkage, offering great flexibility. Its numerous adjustment features allow it to adapt within moments to any quad model. When not transporting a quad, the TM4 folds up to eliminate any offset.





### **DISCOVER THE CR20**















90 km on a 1 charge

Fully suspended frame

800-Cycle Battery

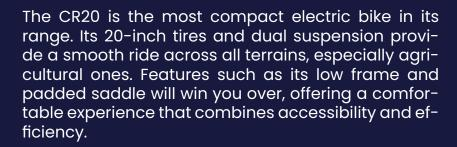
4.0" Wide Tires

Front and Rear Lights

Aluminum Frame









The CR20 boasts many advantages: a Bafang motor, a Samsung 48V 20Ah battery, and powerful hydraulic brakes. It is ideal for users between 150 and 185 cm tall and can support a maximum load of 150 kg.







#### **Essential features**

Motor	Bafang 250/750 watts
Battery	48 volts 20Ah
Autonomy	90 Km
Speed	25 - 45 Km/h
Cyclist height	150 cm - 185 cm



Charger	110V - 240V AC, 54V 3A
Charging time	5 - 7 hours
Lifespan	800 loads

#### Components

Frame	6061 aluminium
Tires	20" x 4" inches
Crankset	52 teeth
Gear shift	Shimano 7-speed
Throttle For use on private property only	Supplied
Fender / rack	Supplied
Lighting	Led 1 000 lumens
LCD display	3.7" color

#### Weight and Dimensions

Bike & battery weight	34 Kg
Dimensions	85 x 105 x 166 cm
Maximum load	150 Kg













Motorization 250 W: street-legal version with assistance up to 25 km/h.

Motorization 750 W: non-street-legal version for private property use only, with assistance up to 45 km/h.

Warranty: 2 years for parts and battery. A tool adjustment kit and a unique identification number are provided.

# DISCOVER THE CR24















90 km on a 1 charg

Fully suspended frame

800-Cycle Battery

4.0" Wide Tires

Front and Rear Light

Aluminum Frame

#### **VERSATILE ALL-TERRAIN BIKE**

750W-250W 20Ah









The CR24 provides you with complete autonomy in your travels. Its low frame and premium suspension make it a versatile bike, combining sportiness and durability. Its cleverly designed frame and 24-inch tires ensure an ergonomic riding position for optimal comfort.

The CR24 is equipped with high-quality components, including a Bafang motor, a high-capacity LG 52V 20Ah battery, and a Shimano gear transmission system. It is ideal for users between 165 and 190 cm tall, seeking a sporty and dynamic riding experience. The CR24 can support a maximum load of 150 kg.







#### **Essential features**

Motor	Bafang 750/250 watts
Battery	52 volts 20Ah
Autonomy	90 Km
Speed	25 - 45 Km/h
Cyclist height	165 cm - 190 cm



Charger	110V - 240V AC, 58,8V 3A
Charging time	5 - 7 hours
Lifespan	800 loads

#### Composants

Frame	6061 aluminium
Tires	24" x 4" inches
Crankset	52 teeth
Gear shift	Shimano 9-speed
Throttle For use on private property only	Supplied
Fender / rack	Supplied
Lighting	250 lumens LED
LCD display	3.7" color

#### Weight and Dimensions

Bike & battery weight	41 Kg
Dimensions	85 x 105 x 193 cm
Maximum load	150 Kg













Motorization 250W: street-legal version with assistance up to 25 km/h.

Motorization 750W: non-street-legal version for private property use only, with assistance up to 45 km/h.

Warranty: 2 years for parts and battery. A tool adjustment kit and a unique identification number are provided.

# DISCOVER THE CR26















90 km on a 1 charge

Fully suspended frame

800-Cycle Battery

4.0" Wide Tires

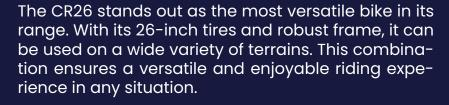
Front and Rear Light

Aluminum Frame

#### **HIGH PERFORMANCE ALL TERRAIN BIKE**









The CR26 is distinguished by its advanced technical features, including a Bafang motor, a high-capacity LG 52V 20Ah battery, and a Shimano gear transmission system. Ideal for users between 170 and 200 cm tall, the CR26 offers a dynamic and reliable riding experience. It can support a maximum load of 170 kg.









#### **Essential features**

Motor	Bafang 750/250 watts
Battery	52 volts 20Ah
Autonomy	90 Km
Speed	25 - 45 Km/h
Cyclist height	170 cm - 200 cm



Charger	110V - 240V AC, 58,8V 3A
Charging time	5 - 7 hours
Lifespan	800 loads

#### Composants

Frame	6061 aluminium
Tires	26' x 4' inches
Crankset	52 teeth
Gear shift	Shimano 9-speed
Throttle For use on private property only	Supplied
Fender / rack	Supplied
Lighting	250 lumens LED
LCD display	3.7" color

#### Weight and Dimensions

Bike & battery weight	41 Kg
Dimensions	85 x 105 x 193 cm
Maximum load	170 Kg













Motorization 250W: street-legal version with assistance up to 25 km/h.

Motorization 750W: non-street-legal version for private property use only, with assistance up to 45 km/h.

Warranty: 2 years for parts and battery. A tool adjustment kit and a unique identification number are provided.

### **DISCOVER OUR ACCESSORIES**



### **DISCOVER OUR ACCESSORIES**

**NEW ACCESSORIES** 

\* COMPATIBLE WITH THE CR20, CR24, AND CR26



# 17L LOCKABLE TOP CASE



- Durable high-resistance plastic case
- Waterproof
- 17L capacity
- Lockable with key



**BUCKET HOLDER** 



- Two durable, heavy-duty plastic buckets
- Foldable steel support
- Volume: 17 liters each



DOUBLE SADDLEBAG



- Reinforced bottom
- Reflective polyester strips
- Two exterior mesh pockets
- · Volume: 30 liters



# SIMPLE SADDLEBAG

- Material: polyester
- Reflective strips
- 2 outer pockets
- 1 inner mesh pocket
- Handle and strap
- Volume: 15 liters



#### PLASTIC BASKET



- Dimensions: 34 x 40 x 25 cm
- Material: recycled plastic
- Volume: 17.5 or 29.5 liters



# AGRICYCLES MIRROR

- Adjustable in three dimensions
- Anti-glare glass
- Mirror mount on the left



### **DISCOVER OUR ACCESSORIES**

NEW ACCESSORIES

\* COMPATIBLE WITH THE CR20, CR24, AND CR26



# UTILITY TRAILER



- Dimensions: 175 x 75 x 70 cm
- Transport surface: 83 x 45 x
- Material: steel frame, waterproof fabric
- Max load: 60 kg
- Attachment: on the wheel axle
- Weight: 21 kg



# FOLDING SIDE RAIL TRAILER

- Foldable steel frame
- · Max load: 40 kg
- External frame dimensions: (L) = 690 x (W) = 480 x (H) = 260 mm



#### CARGO TRAILER



- Maximum load: 40 kg
- Plastic box with reflectors, easily removable
- External dimensions of the box: Length = 58 cm, Width = 39 cm, Height = 30 cm
- Volume: 60 liters



# FEMALE ATTACHMENT

- Quick attachment of accessories to the luggage rack
- Female



#### MALE ATTACHMENT

- Quick attachment of accessories to the luggage rack
- Male



# CHAIN LOCK WITH KEY OR CODE

- With reflective strips
- · With textile coating
- Length: 850 mm
- Available with a 5-digit combination lock
- Available with key and dustproof closure





YOUR ELECTRIC BIKE SUPPLIER